

health watch

December 2015 No

Vital Records
& Statistics Branch

- Vital Records
- Vital Statistics
- Colorado Violent Death Reporting System

Suicide Among First Responders in Colorado, 2004-2014: A Summary from the Colorado Violent Death Reporting System

Ethan Jamison MPH; Karl Herndon; Alison Grace Bui, MPH; Kirk Bol, MSPH. Colorado Violent Death Reporting System, Vital Statistics Program, Center for Health and Environmental Data, Colorado Department of Public Health and Environment.

Introduction

Suicide is a critical public health concern that adversely affects a diverse population of Americans. The number of suicides has increased over the past decade for the United States and also in Colorado. Colorado had the seventh highest suicide rate (19.1 deaths per 100,000 population) among all states.¹ First responders as an occupation, have a unique relationship with suicide deaths. They are often the people who come into contact with suicidal individuals and respond to suicide deaths within their day-to-day work. Additionally research has shown that first responders may be at higher risk for suicide.²-⁴ In response to this, the Suicide Prevention Commission of Colorado recommends developing suicide prevention strategies specific to these occupations.⁵

In an effort to help better understand this issue we can analyze first-responder suicides using the Colorado Violent Death Reporting System (CoVDRS). The CoVDRS is a public health surveillance system designed to obtain a complete census of all violent deaths occurring in Colorado, and was implemented at the Colorado Department of Public Health and Environment (CDPHE) in 2004. CoVDRS collects information from death certificates, coroner/medical examiner reports, and law enforcement reports, which allows for greater case detail than death certificates alone. Using CoVDRS we are able to analyze the unique circumstances and characteristics of first-responder suicides.



4300 Cherry Creek Drive South Denver, Colorado 80246-1530 (303)692-2160 (800)886-7689

cdphe.healthstatistics@state.co.us www.colorado.gov/cdphe

Methods

Data for this report were obtained from the CoVDRS database and include suicide deaths among Colorado first responders from 2004 to 2014. Cases were defined as a first responder based on a structured review of the *Usual Industry and Usual Occupation* text fields collected from the death certificate. These fields are intended to reflect the type of job the individual was engaged in for most of his

or her working life. A master list of applicable occupation and industry fields was created, which was then used to pull deaths from all years of data within our sample. Based on exploratory findings, first-responder occupations were categorized as traditional fire, EMS, and police/law enforcement occupations, as well as security, corrections, and dispatchers (related to emergency services). Our comparison group included all suicides among Colorado residents from 2004 to 2014.

Suicide deaths were analyzed by occupation, lethal means of suicide, age, veteran status, and associated precipitating circumstances. For this report, lethal means are reported as one of four possible categories: firearm, hanging/asphyxiation/suffocation, poisoning (including illicit and prescription drugs and carbon monoxide), and other (including all other methods). Suicide deaths are presented as number of cases and percent of total number of deaths for a given category.

Results

Suicide Deaths

From 2004-2014 there were 196 suicide deaths among first responders. Of the six included occupations police/law enforcement had the highest count of suicides (n=71) followed closely by security (n=66).

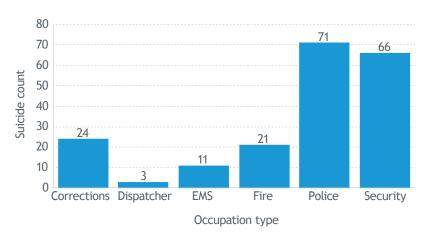


Figure 1. Suicide deaths of first responders by included occupation (2004-2014).

Suicide Methods

The methods used to inflict fatal injury in first-responder suicides are compared to all Colorado suicides in Figure 2. The vast majority of first-responder suicides were via firearm (72.8%), compared to 48.9 percent in the all-Colorado suicide population.

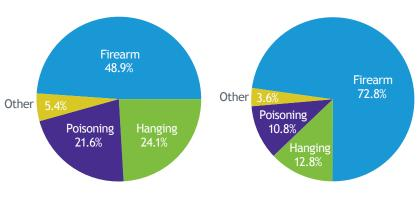


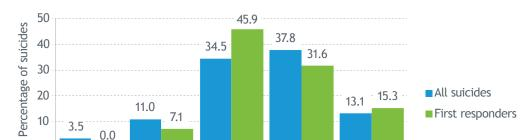
Figure 2. Colorado first-responder suicide deaths by method (2004-2014).

All Colorado suicides, n=9,924

First-responder suicides, n=196

Suicides by Age

Figure 3 reveals that nearly half of suicide deaths among first responders occur among ages 25-44 years, while nearly one-third occur among ages 45-64. Additionally the demographics show that 90.8 percent of first-responder suicides were male while 76.9 percent of all Colorado suicides are male (data not shown).



25-44

Age group

Colorado first-responder suicides by age (2004-2014).

18-24

Suicide Circumstances

0

0-17

The CoVDRS collects circumstances related to violent death. Table 1 shows the most common circumstances in first-responder suicides compared with all Colorado suicides. The percentage is drawn from cases where there is at least one known circumstance. The highlighted rows represent the three highest percentages of circumstances present for the specific population.

45-64

65+

Table 1. Circumstances for suicides among first responders (2004-2014).

Circumstances		All suicide		First responders	
	n	%	n	%	
Suicides with 1+ known circumstance	9,007	90.54	175	89.29	
Current depressed mood	5,341	59.30	99	56.57	
Current mental health problem	3,743	41.56	65	37.14	
Left a suicide note	3,462	38.44	77	44.00	
Ever treated for mental health problem	3,328	36.95	57	32.57	
Intimate partner problem	3,272	36.33	71	40.57	
Disclosed intent to commit suicide	3,187	35.38	62	35.43	
Physical health problem	2,898	32.17	59	33.71	
Current mental health treatment	2,722	30.22	49	28.00	
Diagnosis of depression	2,689	29.85	46	26.29	
History of previous suicide attempts	2,383	26.46	37	21.14	
Problem with alcohol	2,373	26.35	41	23.43	
Job problem	1,880	20.87	39	22.29	
Financial problem	1,854	20.58	30	17.14	
Problem with other substance	1,420	15.77	16	9.14	
Crisis within two weeks of the suicide	1,077	11.96	22	12.57	

Suicide by Veteran Status

Figure 4 reveals that first-responder suicide victims were more likely to be veterans of the armed service than all Colorado suicides victims. This may represent a bias where veterans of the armed service are more likely to become first responders following their service.

20.6% Non-veteran Non-veteran 79.4% 45.6% 54.4%

Figure 4. Colorado first-responder suicide deaths by veteran status (2004-2014).

All Colorado suicides, n=9,924

First-responders suicides, n=196

Discussion

The analysis reveals that first-responder suicide victims in Colorado have several unique characteristics. Differences in gender, age, and veteran status show that a large portion of our first-responder suicides fall in that high risk category of working age male, with a large portion being veterans of the armed services. Additionally, close to 75 percent of first responders used firearms as a method of fatal injury, a higher percentage than among all suicide deaths. The table of circumstances reveals a unique breakdown of life stressors. We observe lower levels of diagnosed mental health problems and mental health treatment, suggesting that our first-responder population may be less inclined to seek treatment for mental health problems. This information can be used to better understand this high-risk group and help create and refine prevention programs aimed to reduce the burden of suicide in this community.

Acknowledgements

The authors would like to thank the Colorado Violent Death Reporting System Advisory Leadership Team and members of its Advisory Network for their past and ongoing support and guidance of CoVDRS efforts. The Leadership Team is comprised of staff from CDPHE's Violence and Suicide Prevention Section, Injury and Substance Abuse Prevention Section, and Children, Youth and Families Branch.

This publication was supported by the Cooperative Agreement Number 1 U17 CE 002593 - 01, funded by the Centers for Disease Control and Prevention. Its contents are solely the responsibility of the authors and do not necessarily represent the official views of the Centers for Disease Control and Prevention or the Department of Health and Human Services.

References

- Centers for Disease Control and Prevention, National Center for Health Statistics. Underlying Cause of Death 1999-2013 on CDC WONDER Online Database, released 2015. Multiple Cause of Death Files, 1999-2013.
- Carson J Spencer Foundation. Breaking the Silence: Suicide Prevention for Law Enforcement Video Facilitation Guide. Released 2. 2015. http://carsonjspencer.org/files/4314/4225/7835/20150817_LE_Video_Guide.pdf
- 3. Everyone Goes Home Program. New Study Sheds Light on Questions About Suicide in the Fire Service. September 9 2015. http:// www.everyonegoeshome.com/2015/09/09/new-suicide-study/
- John Erich. Earlier That Too Late: Stopping Stress and Suicide Among Emergency Personnel. November 1 2014. EMS World. 4. http://www.emsworld.com/article/12009260/suicide-stress-and-ptsd-among-emergency-personnel
- Colorado Department of Public Health and Environment. Office of Suicide Prevention Annual Report: Suicide Prevention in 5. Colorado 2014-2015. November 1, 2015.